

**Creating A DSE Account** 



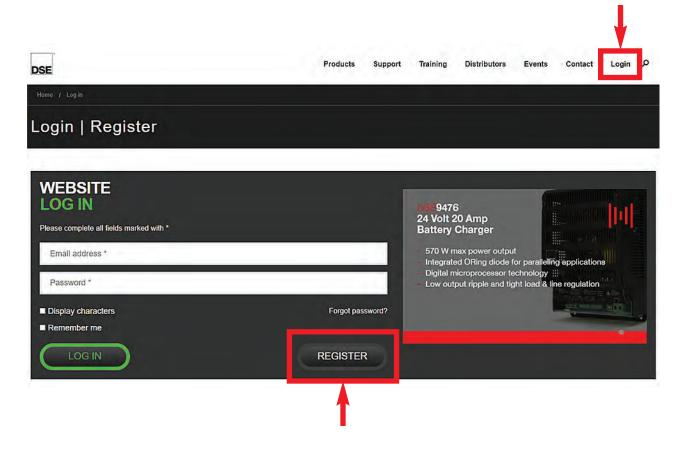
# Go to: www.deepseaelectronics.com

The DSE Deep Sea Configuration Suite software is only available from this website.

If you DO NOT have an account, then you will need to create one prior to downloading the software.



#### **Creating A DSE Account**

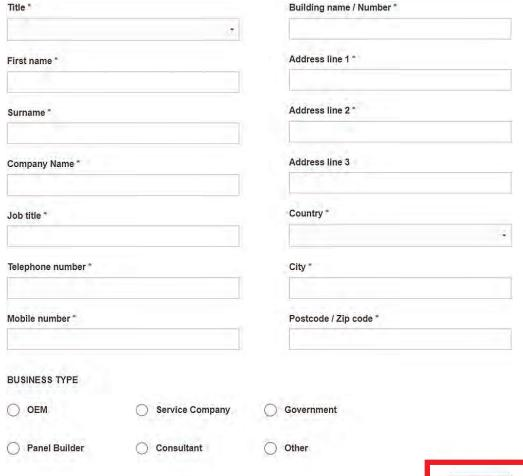


Click **Login** at the top right of the home page.

Then, click **REGISTER** at the bottom center of the page to create a new DSE account.



#### **Creating A DSE Account**



Complete the registration form and select **CONTINUE** at the bottom of the form.





## **Creating A DSE Account**

Email address *	Password *			
Re-type email address *	Re-type password *			
	PLEASE NOTE: Your password must conform to the following conditions:  - be at least 8 characters - contain at least 1 uppercase character - contain at least 1 number - contain at least 1 symbol			
Enter your email address and	CONTINUE			

choose your password.

Click CONTINUE.



## **Creating A DSE Account**

I AM HAPPY TO BE CONTA	ACTED BY:		
□ Email	□ Post	☐ Telephone	□ SMS
PLEASE SELECT THE AR	EA OF DEEP SEA ELEC	TRONICS YOU WANT TO KEEP U	JP TO DATE WITH.
☐ DSEGenset	□ DSEAts	☐ DSEPower	□ DSEControl
☐ Software updates	☐ Company / Pro	duct updates	
HOW DID YOU HEAR ABO  Search engine	40.00	de Magazine (	_ Exhibition
Recommendation	○ Exis	sting Customer	
			CONTINUE
			<b>†</b>
Select your con	tact preferenc	e,	_
DSE product up	date preferen	ces,	

Click CONTINUE.

and survery response.



#### **Creating A DSE Account**

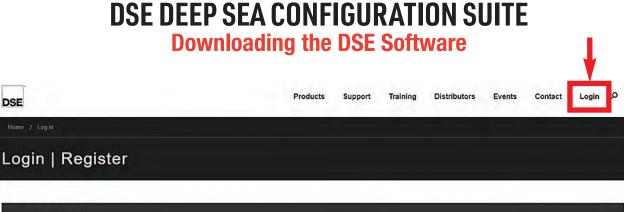


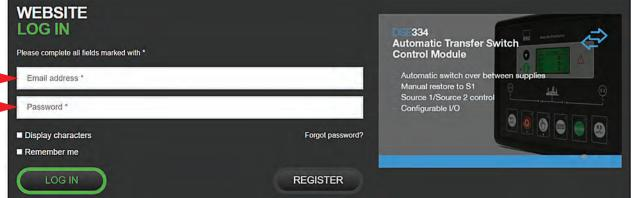
Once you have completed the three sections, finish your registration by checking "I'm not a robot" and click **SUBMIT**.

You should receive a confirmation email that your account has been established.



DSE





Click the **Login** button at the top right of the web page.

Enter your Email address and Password to log in to your account.



#### **Downloading the DSE Software**

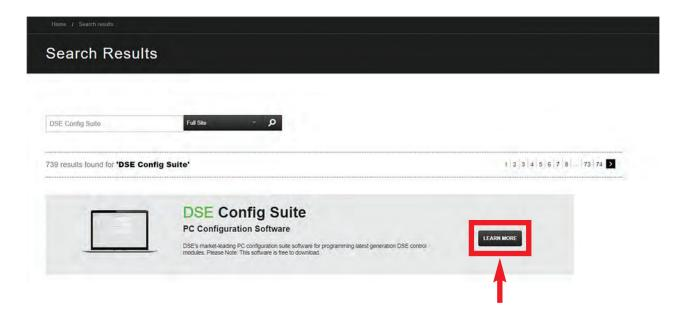
Products	Support	Training	Distributors	Events	Contact	Log out	×
Search	DSE Config	Suite					

Click the **Search** icon.

Type "DSE Config Suite" in the search field and hit enter.



#### **Downloading the DSE Software**

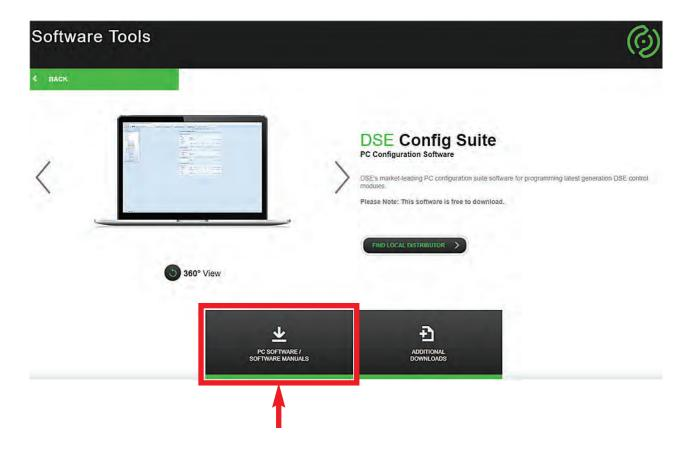


"DSE Config Suite" should appear on top of the search results.

Click **LEARN MORE** to continue.



#### **Downloading the DSE Software**

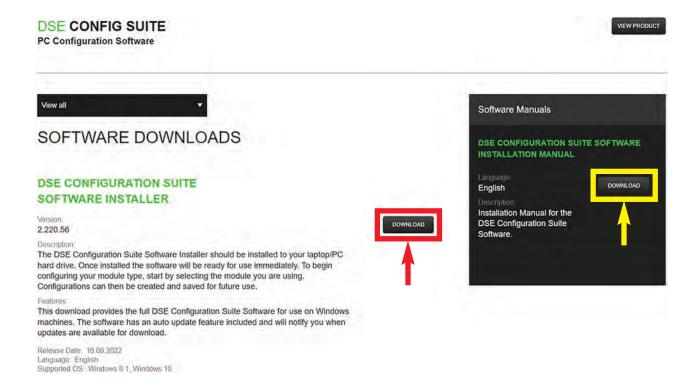


This is the Software Tools product page for the DSE Config Suite.

Click on the **PC Software** / **Software Manuals** buton.
This button will bring you to the links for downloading the DSE Config Suite software and the user manual.



#### **Downloading the DSE Software**

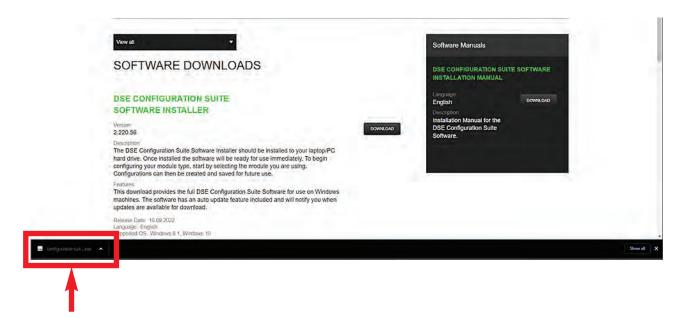


Click the **DOWNLOAD** button to start downloading the software.

On the same page you have the option of downloading the DSE Config Suite User Manual.



## **Downloading the DSE Software**

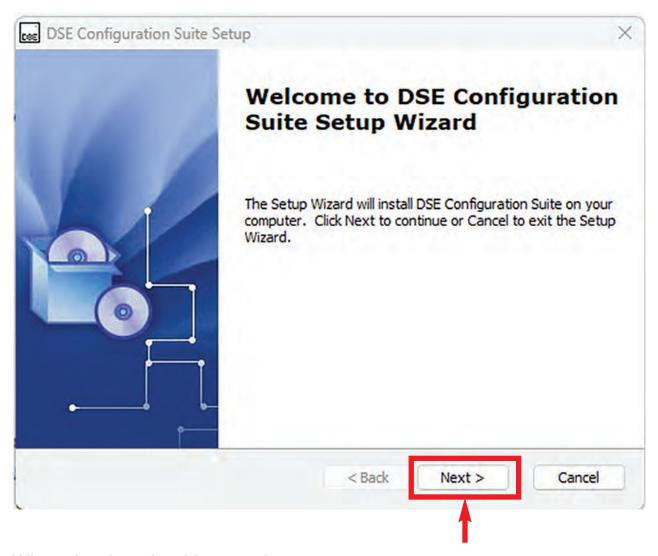


Once you click the "Download" button, the software will begin downloading to your computer.

See the lower left corner of your screen for an indicator that the download is in progress.



**Downloading the DSE Software** 

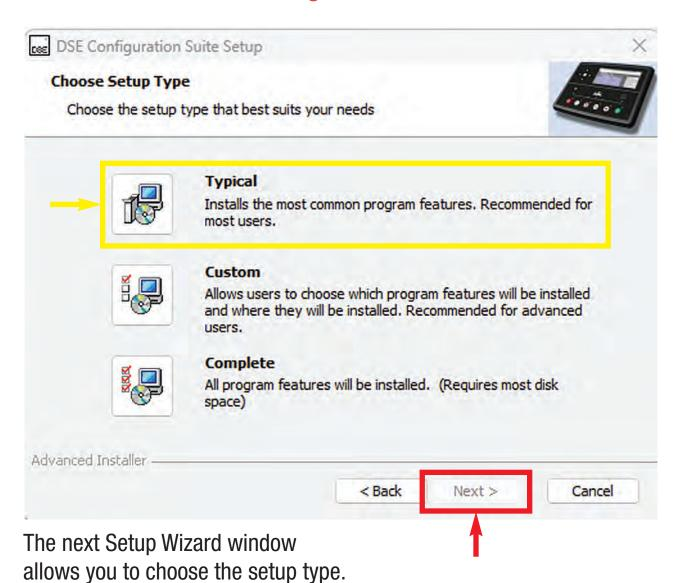


When the download is complete, a **DSE Configuration Suite Setup Wizard** will pop up on your screen.

Click the **NEXT** button to continue.



#### **Downloading the DSE Software**

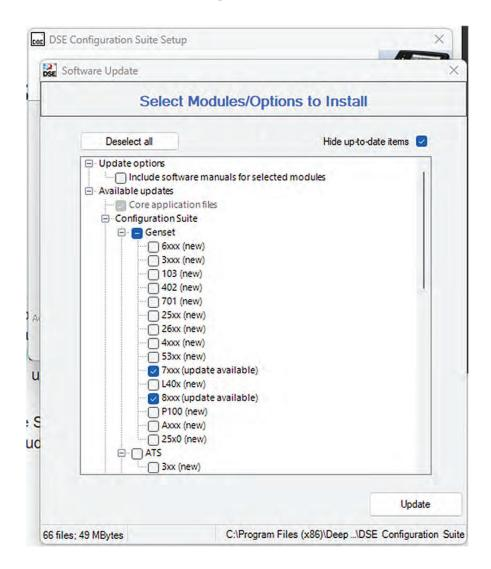


Choose **Typical** for the best setup type for the DSE Config Suite.

Click the **NEXT** button to continue.



#### **Downloading the DSE Software**



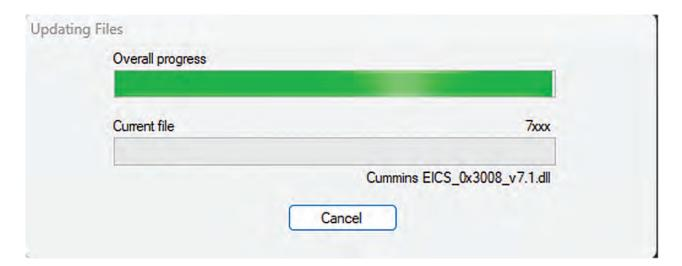
Select the "7xxx" and "8xxx" genset modules/options so they are the only two gensets to be downloaded.

#### **NOTE:**

If you choose all or more modules, the software download will take HOURS to complete!



#### **Downloading the DSE Software**



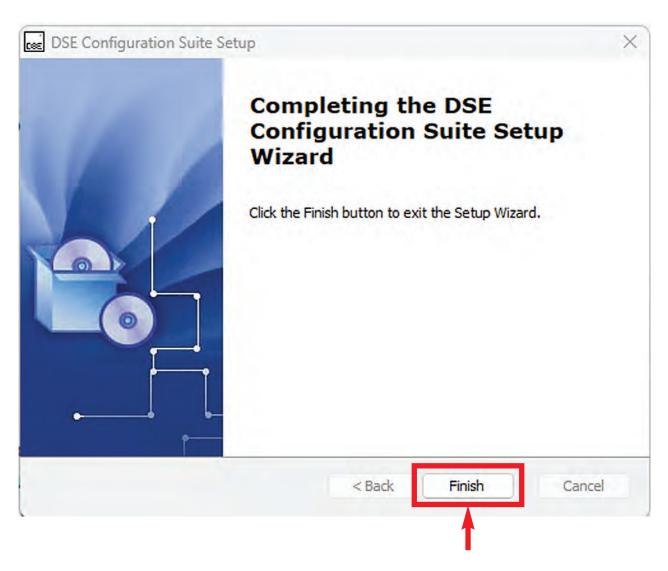
**- 16 -**

Click the **INSTALL** button.

An "Overall Progress" tab will automatically open and show you the download in real time.



**Downloading the DSE Software** 



Once the setup is complete, the Setup Wizard will alert you with the window above.

Click the **Finish** button and the Setup Wizard will close.



**Downloading the DSE Software** 



You will see this DSE Configuration Suite shortcut icon on your desktop.

Double-click the icon to start the DSE program.